

# SA MODERATE SHARE PORTFOLIO

#### INVESTMENT OBJECTIVE AND STRATEGY

The objective of this portfolio is to provide investors with moderate capital growth. The portfolio aims to generate a return of CPI + 4% p.a. over any rolling 5-year period. The portfolio maintains a moderate risk profile as it is limited to a maximum of 60% exposure to equities. The portfolio adheres to the guidelines set by Regulation 28.

#### **TOP 10 EQUITY HOLDINGS**

1	Anglo	American	Platinum	Limited	6
---	-------	----------	----------	---------	---

- Sanlam Limited 2
  - Mondi plc

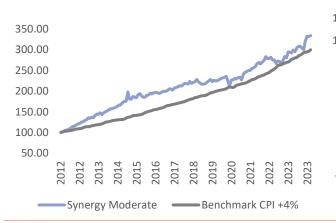
3

- British American Tobacco p.l.c. 7 **Bid Corporation Limited**
- 8 AECI Ltd
- 4 Afrimat Limited
- Mr Price Group Limited 5
- 9 Capitec Bank Holdings Limited
- - Santam Limited 10

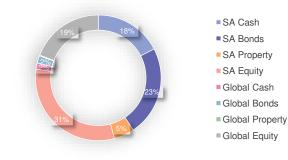
#### PERFORMANCE

	Synergy Moderate	CPI +4%
Past 1 year return	13.6%	9.8%
Past 3 years return	10.2%	10.4%
Past 5 years return	8.6%	9.4%
Maximum 1 year return	30.4%	12.2%
Minimum 1 year return	-5.4%	0.4%

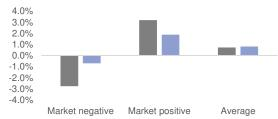
### LONG-TERM GROWTH\*



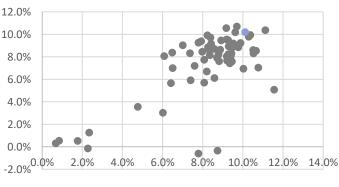
## ASSET ALLOCATION



**PARTICIPATION CHARACTERISTICS\*\*** 



#### **FIVE YEAR RISK RETURN PROFILE**



• (ASISA) South African MA Medium Equity • Synergy Moderate

analytics

The Portfolio return is derived from the monthly houseview static weighting returns prior to launch of the portfolio and on returns of the model portfolio from inception date onwards. These returns include a 1% p.a. fee ex VAT.

"The Portfolio return is derived from the monthly houseview static weighting returns prior to launch of the portfolio and on returns of the model portfolio from inception date onwards. These returns include a 1% p.a. fee ex VAT. Returns greater than a year have been annualised. "Market is the FTSE/JSE All Share Index TR ZAR. The information and opinions contained in this document are recorded and expressed in good faith and in reliance on sources believed to be credible. No representation, warranty, undertaking or guarantee of whatever nature is given on the accuracy and/or completeness of such information or the correctness of such opinions. Portfolio Analytics Consulting (Pty) Ltd ("Analytics") will have no liability of whatever nature and however arising in respect of any claim, damages, loss or expenses suffered directly or indirectly by the investor's financial advisor acting on the information contained in this document. Furthermore, due to the fact that Analytics obes not act as the investor's financial advisor, fhey have not conducted a financial needs analysis and will rely on the needs analysis conducted by the investor's financial advisor. Analytics recommend that investors and financial advisors take particular care to consider whether any information contained in this document is appropriate given the investor's objectives, financial situation and particular needs in view of the fact that there may be limitations on the appropriate given the information contained in this document is appropriate given the information contained in the information souther active the information expression of the information contained in the active that there may be limitations on the appropriate given the information contained in the information contained provided. No guarantee of investment performance or capital protection should be inferred from any of the information contained in this document. Source: Factset

Portfolio Analytics Consulting (Pty) Ltd is an authorised Financial Services Provider, FSP No. 18490. Synergy Multi Managers (Pty) Ltd is an authorised Financial Services Provider, FSP No. 46159