

INVESTMENT OBJECTIVE AND STRATEGY

The objective of this portfolio is to provide investors with income whilst maintaining a strong focus on capital preservation. The portfolio aims to generate a return of CPI + 3% p.a. over any rolling 3-year period. The portfolio maintains a low risk profile as it is limited to a maximum of 40% exposure to equities. The portfolio adheres to the guidelines set by Regulation 28.

TOP 10 EQUITY HOLDINGS

1 Anglo America	n Platinum Limited
-----------------	--------------------

2 Sanlam Limited Mondi plc

3

- British American Tobacco p.l.c. 7 **Bid Corporation Limited**
- 8
- 4 Afrimat Limited
- Mr Price Group Limited 5
- AECI Ltd 9 Capitec Bank Holdings Limited

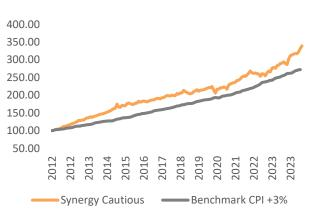
6

10 Santam Limited

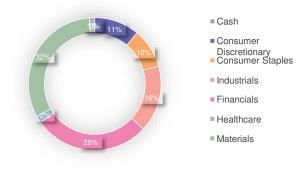
PERFORMANCE

	Synergy Cautious	CPI +3%
Past 1 year return	16.9%	8.3%
Past 3 years return	10.5%	9.2%
Past 5 years return	9.6%	8.2%
Maximum 1 year return	23.0%	11.1%
Minimum 1 year return	-2.9%	0.4%

LONG-TERM GROWTH*



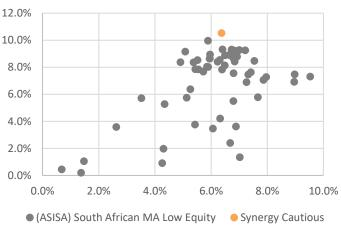
ASSET ALLOCATION





PARTICIPATION CHARACTERISTICS**

THREE YEAR RISK RETURN PROFILE



The Portfolio return is derived from the monthly houseview static weighting returns prior to launch of the portfolio and on returns of the model portfolio from inception date onwards. These returns include a 1% p.a. fee ex VAT.

The Portolic return is derived from the monthly houseview static weighting returns prior to italianch of the portolic and on returns of the model portolic from inception date onwards. These returns include a 1% p.a. fee ex VAL. Returns greater than a year have been annualised. "Market is the FTSE/JSE AII Share Index TR ZAR. The information and opinions contained in this document are recorded and expressed in good faith and in reliance on sources believed to be credible. No representation, warranty, undertaking or guarantee of whatever nature is given on the accuracy and/or completeness of such information or the correctness of such opinions. Portfolio Analytics Consulting (Pty) Ltd ("Analytics") will have no liability of whatever nature and however arising in respect of any claim, damages, loss or expenses suffered directly or indirectly by the investor's financial advisor acting on the information contained in this document. Furthermore, due to the fact that Analytics does not act as the investor's financial advisor, they have not conducted a financial needs analysis and will rely on the needs analysis conducted by the investor's financial advisors take particular care to consider whether any information contained in this document is appropriate given the investor's objectives, financial situation and particular needs in view of the fact that there may be limitations on the appropriate given the integration execution is indicated in the integration execution of the integration execution of the integration execution of the integration execution of the integration and particular needs in view of the fact that there may be limitations on the appropriate given the integration execution of the in provided. No guarantee of investment performance or capital protection should be inferred from any of the information contained in this document. Source: Factset

Portfolio Analytics Consulting (Pty) Ltd is an authorised Financial Services Provider, FSP No. 18490. Synergy Multi Managers (Pty) Ltd is an authorised Financial Services Provider, FSP No. 46159

analytics