

### INVESTMENT OBJECTIVE AND STRATEGY

The objective of this portfolio is to deliver long term capital growth. The portfolio aims to generate a return of CPI + 5% p.a. over any rolling 7-year period. The portfolio maintains a high-risk profile as it is limited to a maximum of 75% exposure to equities. The portfolio adheres to the guidelines set by Regulation 28.

### **TOP 10 HOLDINGS**

- 1 Anglo American Platinum Limited 6
- 2 Sanlam Limited
- 7
- 3 Mondi plc
- **Bid Corporation Limited** 8 AECI Ltd

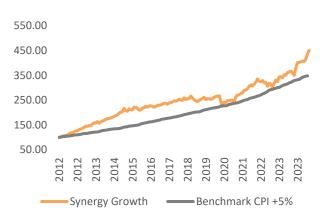
British American Tobacco p.l.c.

- 4 Afrimat Limited
- Mr Price Group Limited 5
- Capitec Bank Holdings Limited
- 9
  - Santam Limited 10

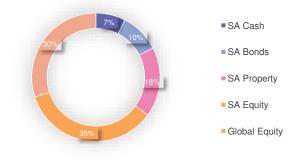
### PERFORMANCE

|                       | Synergy Growth | CPI +5% |
|-----------------------|----------------|---------|
| Past 1 year return    | 23.8%          | 10.5%   |
| Past 3 years return   | 13.7%          | 11.4%   |
| Past 5 years return   | 12.0%          | 10.3%   |
| Maximum 1 year return | 36.0%          | 13.3%   |
| Minimum 1 year return | -12.3%         | 0.5%    |

### LONG-TERM GROWTH\*



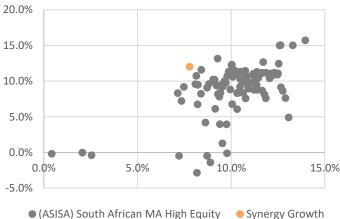
### ASSET ALLOCATION



**PARTICIPATION CHARACTERISTICS\*\*** 



## **FIVE YEAR RISK RETURN PROFILE**



The Portfolio return is derived from the monthly houseview static weighting returns prior to launch of the portfolio and on returns of the model portfolio from inception date onwards. These returns include a 1% p.a. fee ex VAT.

"The Portfolio return is derived from the monthly houseview static weighting returns prior to launch of the portfolio and on returns of the model portfolio from inception date onwards. These returns include a 1% p.a. fee ex VAT. Returns greater than a year have been annualised. "Market is the FTSE/JSE All Share Index TR ZAR. The information and opinions contained in this document are recorded and expressed in good faith and in reliance on sources believed to be credible. No representation, warranty, undertaking or guarantee of whatever nature is given on the accuracy and/or completeness of such information or the correctness of such opinions. Portfolio Analytics Consulting (Pty) Ltd ("Analytics") will have no liability of whatever nature and however arising in respect of any claim, damages, loss or expenses suffered directly or indirectly by the investor's financial advisor acting on the information contained in this document. Furthermore, due to the fact that Analytics obes not act as the investor's financial advisor, fhey have not conducted a financial needs analysis and will rely on the needs analysis conducted by the investor's financial advisor. Analytics recommend that investors and financial advisors take particular care to consider whether any information contained in this document is appropriate given the investor's objectives, financial situation and particular needs in view of the fact that there may be limitations on the appropriate given the integration expression in the information contained in the integration event in the information contained in the accuracy and/or the integration expression is appropriate given the integration expression in the information contained in the document is appropriate given the integration expression in the information contained in the accuracy and the information contained in the information expression is appropriate given the information expression in the information contained in the accuracy and/or the information expression is appropriate given the informa provided. No guarantee of investment performance or capital protection should be inferred from any of the information contained in this document. Source: Factset

Portfolio Analytics Consulting (Pty) Ltd is an authorised Financial Services Provider, FSP No. 18490. Synergy Multi Managers (Pty) Ltd is an authorised Financial Services Provider, FSP No. 46159

# analytics