

SEPTEMBER 2024

GLOBAL MODERATE SHARE PORTFOLIO

INVESTMENT OBJECTIVE AND STRATEGY

The objective of this portfolio is to provide investors with moderate capital growth. The portfolio aims to generate a return of G7 CPI + 3% p.a. over any rolling 7-year period. The portfolio maintains a moderate risk profile as it is limited to a maximum of 65% exposure to equities.

7

10

TOP 10 EQUITY HOLDINGS

1 Cisco Systems, Inc.

2

4

- Starbucks Corporation 6 Geberit AG
- JPMorgan Chase & Co. 3 Texas Instruments Incorporated

Johnson & Johnson

PERFORMANCE

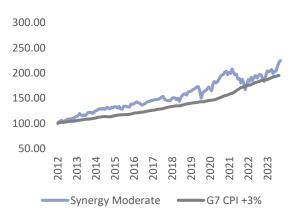
- 8 Accenture Plc Class A
 - 9 Lockheed Martin Corporation

Philip Morris International Inc.

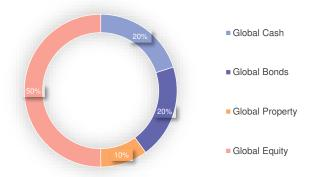
5 Roche Holding Ltd Genusssch.

	Synergy Moderate	G7 CPI +3%
Past 1 year return	19.9%	5.5%
Past 3 years return	4.5%	7.8%
Past 5 years return	6.2%	6.9%
Maximum 1 year return	24.9%	11.1%
Minimum 1 year return	-15.4%	3.2%

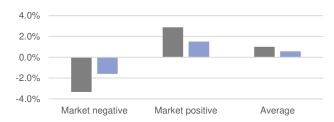




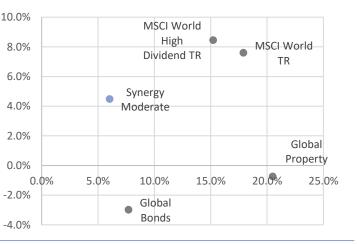
ASSET ALLOCATION



PARTICIPATION CHARACTERISTICS**



THREE YEAR RISK RETURN PROFILE



*The Portfolio return is derived from the monthly houseview static weighting returns prior to launch of the portfolio and on returns of the model portfolio from inception date onwards. These returns include a 1% p.a. fee ex VAT. Returns greater than a year have been annualised. **Market is the MSCI World TR index USD.

The information and opinions contained in this document are recorded and expressed in good faith and in reliance on sources believed to be credible. No representation, warranty, undertaking or guarantee of whatever nature is The information and opinions contained in this document are recorded and expressed in good faith and in reliance on sources believed to be credible. No representation, warranty, undertaking or guarantee of whatever nature is given on the accuracy and/or completeness of such information or sources believed to be credible. No representation, warranty, undertaking or guarantee of whatever nature is a given on the accuracy and/or completeness of such information or the investor's financial advisor acting on the information contained in this document. Furthermore, due to the fact that Analytics does not act as the investor's financial advisor, they have not conducted a financial needs analysis and will rely on the needs analysis conducted by the investor's financial advisor, they have not conducted a financial needs analysis and will rely on the needs analysis conducted by the investor's financial advisor, they have not conducted a financial needs analysis appropriate given the investor's objectives, financial advisor, analytics recommend that investors and financial advisor take particular care to consider whether any information contained in this document is appropriate given the investor's objectives, financial advisor, analytics recommend that investors and financial advisor take particular areas of any advice provided. No guarantee of investment performance or capital protection should be inferred from any of the information contained in this document. Source: Factset

Portfolio Analytics Consulting (Pty) Ltd is an authorised Financial Services Provider, FSP No. 18490. Synergy Multi Managers (Pty) Ltd is an authorised Financial Services Provider, FSP No. 46159.